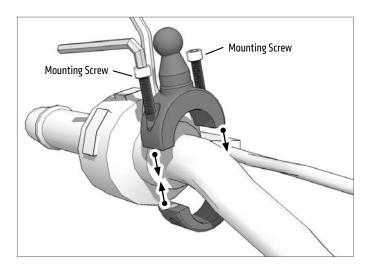
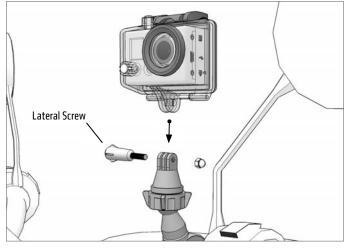
MC2CGP | Premium Motorcycle Handlebar Mount for GoPro® HERO® - Chrome



Attach mount to handlebar. Use the included hex key to securely tighten both mounting screws.



3 Unscrew lateral screw and insert GoPro into GoPro mounting pattern. Reinsert lateral screw and tighten to set.



Safety Precautions

Arkon is not responsible for any damages caused to your vehicle, your device, or yourself due to the installation or use of this mount.

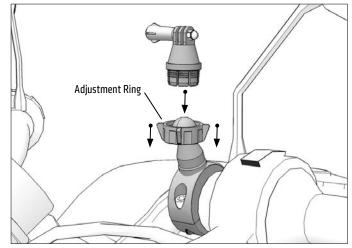
Package Contents:

MC2C - Premium Motorcycle Handlebar Mount - Chrome SP-SB-GPLAT - 17mm Ball Adapter for GoPro® HERO® 68111-K - Handlebar Spacer Rings

Fits on handlebars and poles .85"-1.2" (21.68mm-30mm) in diameter.

GoPro[®] and HERO[®] are trademarks or registered trademarks of Woodman Labs, Inc. in the United States and other countries. Arkon Resources, Inc. is not affiliated with Woodman Labs.

Attach the GoPro adapter to the mount by placing the adjustment ring over the pedestal ball then snapping the adapter onto the pedestal. Tighten ring to set position.





Consumer Hotline: USA (800) 841-0884 INT'L (626) 254-9005 Monday - Friday 9am - 5pm, PST www.arkon.com Arcadia, CA 91006 USA Designed in USA | Made in USA © Copyright 2021 Arkon Resources, Inc.