



AP142017MM

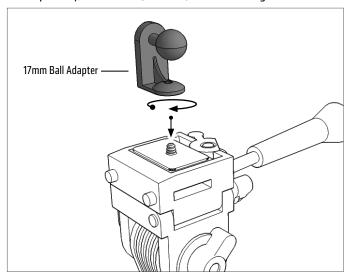


SP-SB-RING

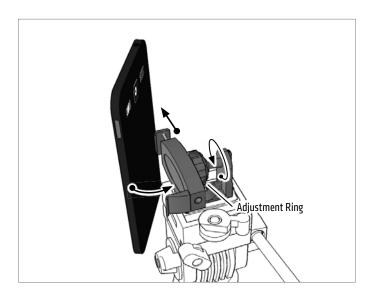
Package Contents:

- (1) MGOO2 Mobile Grip 2 Universal Smartphone Holder
- (1) AP142017MM -1/4"-20 Camera Post to 17mm Ball Pattern Adapter Plate
- (1) SP-SB-RING Swivel Adjustment Ring

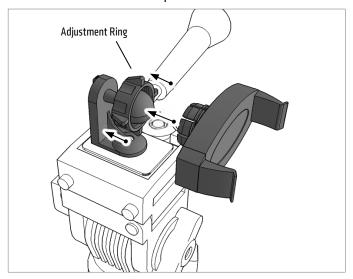
Screw 17mm Ball Adapter onto any tripod or holder (sold separately, not included) with a 1/4"-20 mounting bolt.



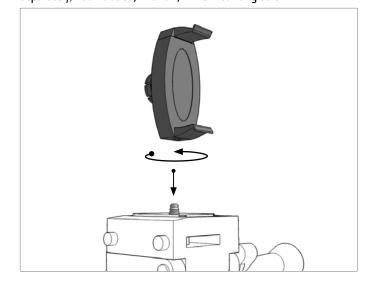
3 Insert device by pushing against the spring loaded support leg. Loosen adjustment ring to change position. Retighten to set.



2 Place adjustment ring over the pedestal ball and snap Mobile Grip 2 Universal Holder onto the pedestal.



OPTIONAL: Unscrew cord catcher to reveal 1/4"-20 pattern. Screw Mobile Grip 2 Universal Holder directly onto any tripod or holder (sold separately, not included) with a 1/4"-20 mounting bolt.





Safety Precautions

Do not install Arkon products over an air bag cover or within the air bag deployment zone. Arkon Resources, Inc. assumes no responsibility of liability for injury or death as a result of car crashes and / or air bag deployment.

Arkon is not responsible for any damages caused to your vehicle, your device, or yourself due to the installation or use of this mount.



The Mobile Mounting Specialists™

Consumer Hotline: **USA** (800) 841-0884 **INT'L** (626) 254-9005 Monday - Friday 9am-5pm, PST www.arkon.com
Arcadia, CA 91006 USA
Designed in USA | Made in China
© Copyright 2015 Arkon Resources, Inc.