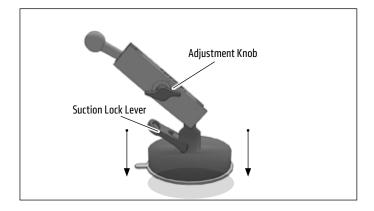


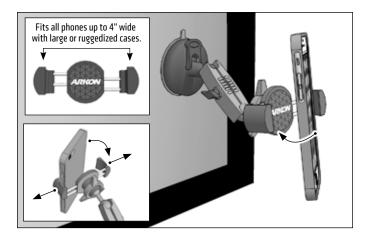
*If the sticky suction base becomes dirty or loses stickiness,

rinse under warm water with mild liquid soap and let air dry.

While firmly pressing mounting pedestal onto flat surface, engage the suction lock lever to lock into place. To adjust arm angle, loosen the adjustment knob, reposition arm, and retighten knob.



Using two hands, insert phone into the holder by pushing the device into one of the spring-loaded legs. Expand the other leg and fully insert device until it lays flat against the blue rubber pad.



Package Contents:

RM0792517 – Robust Sticky Suction Mounting Pedestal with 25mm Ball to 17mm Ball Adapter and Adhesive Dash Disk

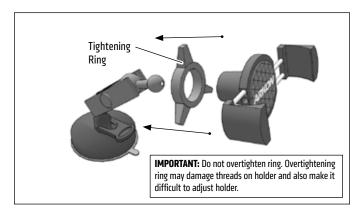
RV001WR - RoadVise™ Universal Smartphone Holder

Compatibility:

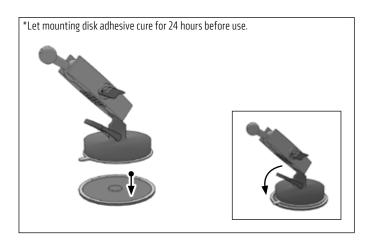
Fits smartphones with cases weighing up to 2 pounds and measuring up to 4" wide.

SOFT SURFACE MOUNTING WARNING: THE STICKY SUCTION PEDESTAL MAY LEAVE A PERMANENT INDENTATION ON SURFACES MADE OF SOFT VINYL, LEATHER, OR SIMILAR MATERIALS. TO PREVENT PERMANENT INDENTATION MARKS, USE THE INCLUDED ADHESIVE MOUNTING DISK WHEN MOUNTING ON SURFACES. SOME HEAVILY TEXTURED OR POROUS SURFACES MAY REQUIRE YOU TO PUSH DOWN ON THE SUCTION BASE WHILE ENGAGING THE SUCTION LOCK LEVER TO ACHIEVE THE SUCTION REQUIRED TO HOLD THE MOUNT IN PLACE.

Place tightening ring over 17mm end of ball adapter and snap the RoadVise Universal Smartphone Holder onto adapter. Set to desired position and tighten ring.



Optional: For soft or textured surfaces, use the included mounting disk.* NOTE: Make sure surface is dry and clean prior to adhering disk.





The Mobile Mounting Specialists™

Consumer Hotline: USA (800) 841-0884 INT'L (626) 254-9005 Monday - Friday 9 am - 5 pm, PST www.arkon.com Arcadia, CA 91006 USA Designed in USA | Made in USA & Taiwan © Copyright 2017 Arkon Resources, Inc.