


RM57802XAMPS

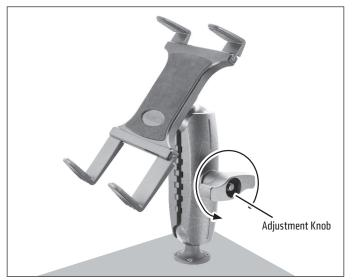
Package Contents:

RM57802XAMPS — Metal Robust AMPS Mount


Attach the pedestal to the mounting surface through the AMPS base plate. Choose the screws (not included) that will work best on the chosen mounting surface.



3 Loosen adjustment knob to adjust position. Retighten to set.



2 Attach any AMPS-compatible device, holder, or adapter (not included, sold separately) to the AMPS adapter plate.





## **Safety Precautions**

Do not install Arkon products over an air bag cover or within the air bag deployment zone. Arkon Resources, Inc. assumes no responsibility of liability for injury or death as a result of car crashes and / or air bag deployment. Arkon is not responsible for any damages caused to your vehicle, your device, your passengers, or yourself due to the installation or use of this mount.

## **ARKON'HOUNTS**

Consumer Hotline: **USA** (800) 841-0884 **INT'L** (626) 254-9005 Monday - Friday 9am - 5pm, PST www.arkon.com Arcadia, CA 91006 USA Designed in USA | Made in China © Copyright 2020 Arkon Resources, Inc.