



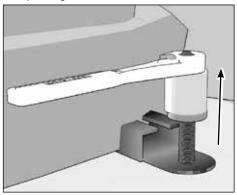
Package Contents:

- (1) RM08825MM 18" 25mm Seat Rail or Floor Pedestal
- (1) SP-RM250 Robust Mount Shaft
- (1) APRM2T 25mm Ball to Dual T-Tab Adapter

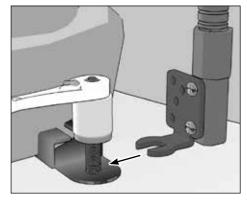
Warning: Drilling into the dash, floor, or console may damage the vehicle. Use caution and consult a mobile install professional to avoid drilling into the gas tank, electrical system, or other highly sensitive vehicle components.

Passenger Seat Bolt Mounting - Option 1:

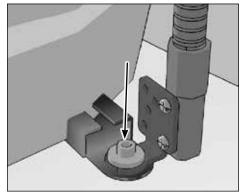
Use a socket wrench to loosen the passenger seat track bolt.



2 Insert the seat track bolt bracket.

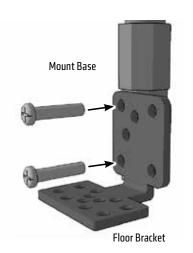



Retighten the seat track bolt.



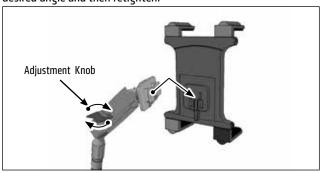
Floor Mounting - Option 2

Screw the floor bracket to the mount. (Depending on your vehicle, you may need to change the orientation of the bracket.) Attach the floor / console bracket with screws.

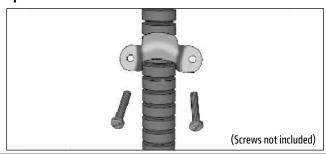




Attach any Dual-T compatible device, holder, or adapter (not included, sold separately). Loosen adjusment knob to set device at desired angle and then retighten.



Optional: Attach included metal conduit to console to minimize vibration.





Safety Precautions

Do not install Arkon products over an air bag cover or within the air bag deployment zone. Arkon Resources, Inc. assumes no responsibility of liability for injury or death as a result of car crashes and/or air bag deployment.

Arkon Resources, Inc. is not responsible for any damages caused to your vehicle, device or yourself due to the installation or use of this mount.

ARKON'MOUNTS

Consumer Hotline:

USA (800) 841-0884 INT'L (626) 254-9005

Monday - Friday 9 am - 5 pm, PST

www.arkon.com Arcadia, CA 91006 USA Designed in USA | Made in Taiwan and USA © Copyright 2018 Arkon Resources, Inc.