
RMSRA2XAMPS | Ratcheting 4-Hole AMPS Drill Base Mount



Robust ratcheting drill base mount has two 4-hole AMPS pattern adapters at both ends of the mount.



To adjust the angle of the center robust ratcheting elbow, loosen the center adjustment knob. Retighten the knob desired angle. The angles of the 4-hole AMPS pattern mount can also adjusted using the adjustment knobs directly above the 4-hole AMPS pattern adapter plates.

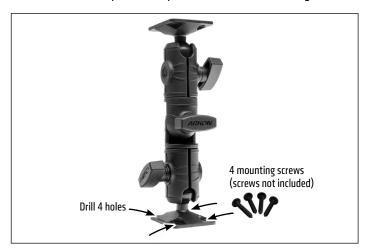


RMSRA2XAMPS - Ratcheting 4-hole AMPS Drill Base Mount




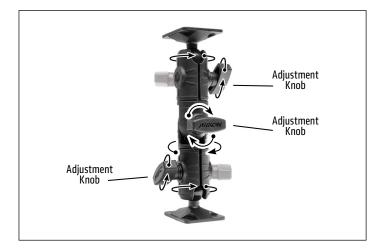
Drilling into a vehicle or console is a permanent installation. Use caution and consult a mobile install professional to avoid drilling into the electrical system, gas tank, or other highly sensitive vehicle components.

Use 4 mounting screws (screws not included) of appropriate length to secure AMPS pattern adapter to a wall or flat mounting surface.



The robust mount can also swivel by rotating the center elbow or at the 4-hole AMPS pattern adapter plates. Loosen the corresponding adjustment knobs to desired locations and retighten as needed.





Safety Precautions

Do not install Arkon products over an air bag cover or within the air bag deployment zone. Arkon Mounts assumes no responsibility of liability for injury or death as a result of car crashes and / or air bag deployment.

Arkon is not responsible for any damages caused to your vehicle, your device, your passengers, or yourself due to the installation or use of this mount.



Consumer Hotline: USA (800) 841-0884 INT'L (626) 254-9005 Monday - Friday 9am - 5pm, PST www.arkon.com Arcadia, CA 91006 USA Designed in USA | Made in China © Copyright 2022 Arkon Resources, Inc.