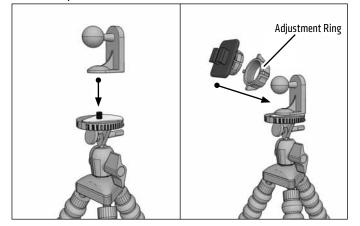
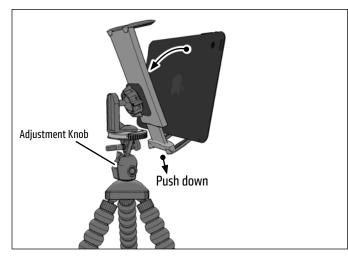
## **SM6TRIXL** | Tripod Mount for iPad mini and Midsize Tablets



Screw the 17mm Ball Adapter onto the 1/4"-20 mounting bolt. Place adjustment ring over the 17mm pedestal ball. Snap the Dual-T adapter onto the mount ball. Tighten adjustment ring to set position.



Insert iPad mini or midsize tablet by placing it on the 2 lower legs and pushing down on the spring-loaded bottom of the holder. Loosen adjustment knob to adjust position and angle. Retighten to set.





## Safety Precautions

Arkon is not responsible for any damages caused to your device or yourself due to the installation or use of the mount.

## Package Contents:

(1) CMPTRIXL – 11" Flexible Camera Tripod

(1) CAMPOUCHXL – Tripod Carrying Pouch

(1) SM060-2 – Slim-Grip<sup>®</sup> Ultra<sup>™</sup> Universal Midsize Tablet and Smartphone Holder

(1) AP142017MM – 17mm to 1/4"-20 Camera Pattern Adapter


(1) SP-SBH-KIT – 17mm Ball to Dual T-Tab Adapter with Tightening Ring

Tripod is ideal for live streaming with iPad mini on Periscope, Facebook Live, Meerkat, and other broadcasting platforms.

**IMPORTANT:** Do not overtighten ring. Overtightening ring may damage threads on holder and also make it difficult to adjust holder.

Compatibility: Fits midsize tablets and smartphones up to 8" screen size.

Attach Slim-Grip Ultra holder by sliding the Dual T-Tabs on the pedestal head into the Dual T-Slots of the holder.







Consumer Hotline: USA (800) 841-0884 INT'L (626) 254-9005 Monday - Friday 9 am - 5 pm, PST www.arkon.com Arcadia, CA 91006 USA Designed in USA | Made in China © Copyright 2016 Arkon Resources, Inc.