

Package Contents:

HD006 – Heavy-Duty Multi-Angle Drill-Base Mounting Pedestal with 8" Arm

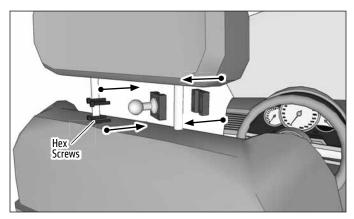
TABOO3 – Universal Tablet Push-Button Holder

HM004-B – Headrest Clamp with 20mm Ball

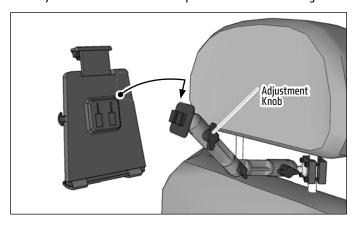
Clamp fits .31"- .63" (8mm-16mm) diameter posts.

IMPORTANT: Clamp may not fit all headrest types. Please consult your vehicle's user manual for compatibilty.

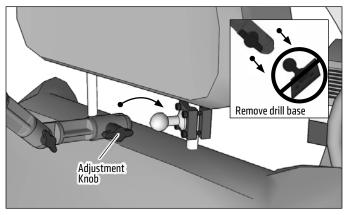
Place clamp on headrest and use the included hex key to securely tighten the 4 hex screws to securely mount clamp onto post.



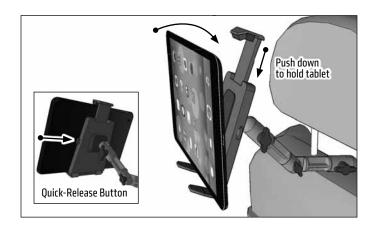
Attach the holder to the mount by inserting the Dual T-Tabs into the holder's Dual T-Slots and pushing down to lock. Loosen adjustment knob to set desired position of holder and retighten.



2 Loosen the adjustment knob on the pedestal, remove the drill base, and position the pedestal over the mount's ball. Retighten knob and set pedestal to desired angle.



4 Insert tablet into holder; push down the spring-loaded leg to secure tablet. Remove tablet by pressing the quick-release button.





Safety Precaution

Arkon Resources, Inc. is not responsible for any damages caused to your vehicle or yourself due to the installation of this product.



The Mobile Mounting Specialists™

Consumer Hotline: USA (800) 841-0884 INT'L (626) 254-9005 Monday - Friday 9 am - 5 pm, PST www.arkon.com Arcadia, CA 91006 USA Designed in USA | Made in Taiwan © Copyright 2015 Arkon Resources, Inc.