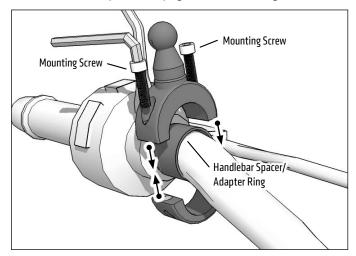
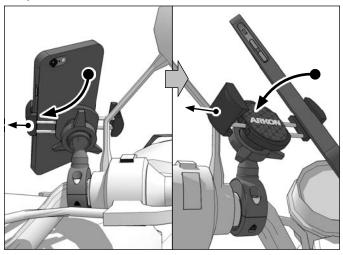
XLMC2C | RoadVise[™] XL Premium Handlebar Mount – Chrome



Place appropriate handlebar spacer/adapter ring around handlebar. Attach mount to handlebar around spacer. Use the included hex key to securely tighten both mounting screws.



Using two hands, insert the phone into the holder by pushing the device into one of the spring-loaded legs. Expand the other leg and fully insert device until it lays flat against the gray rubber pad.



Safety Precautions: Arkon is not responsible for any damages caused to your vehicle, your device, or yourself due to the installation or use of this mount.

Disclaimer for Handlebar Mounts: The RoadVise[™] mount is intended for the convenient transport of electronic equipment and other portable items on your motorcycle. Improper installation or use of the mount can potentially result in serious injury or death. We strongly recommend that you closely follow the accompanying installation instructions and employ good judgment in your use of the mount. Do not allow yourself to become distracted by whatever equipment or other item that is secured by the mount when you are riding. Always wear a helmet, proper eyewear, and protective clothing when riding, and never ride when under the influence of alcohol or drugs.

Package Contents:

RVXLWR-B – RoadVise[™] XL Phone and Midsize Tablet Holder with Tightening Ring **MC2C** – Premium Motorcycle Handlebar Mount – Chrome **68111-K** – Handlebar Spacer Rings

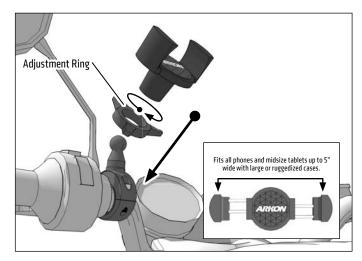
Three handlebar spacer/adapter rings of different widths are also included with the mount. Choose the appropriate size for optimum mounting to your handlebar.

IMPORTANT: Do not overtighten ring. Overtightening ring may damage threads on holder and also make it difficult to adjust holder.

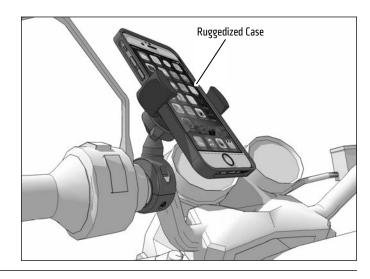
Compatibility:

For handlebars and poles .85"-1.2" (21.68mm-30mm) in diameter. Fits smartphones with cases weighing up to 2 pounds and measuring up to 5" wide.

Place adjustment ring over the mount's ball. Snap the XL RoadVise Holder onto the mount and tighten adjustment ring to set position.



RoadVise XL Holders work best with smartphones using a case. For maximum grip, make sure to use a ruggedized case while using this product.





Consumer Hotline: USA (800) 841-0884 INT'L (626) 254-9005 Monday - Friday 9am - 5pm, PST www.arkon.com Arcadia, CA 91006 USA Designed in USA | Made in USA © Copyright 2021 Arkon Resources, Inc.