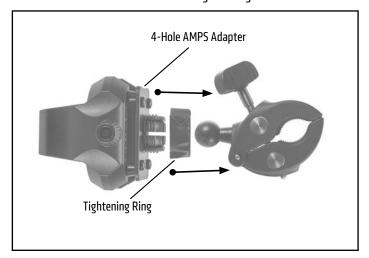


Unscrew tightening ring from 4-Hole AMPS Adapter and secure AMPS plate to holder with a Phillips screwdriver. Place tightening ring over 17mm ball end of mount then snap the RoadVise Ultra Phone Holder onto 17mm ball and tighten ring.



3 Using two hands, insert device into the holder by pushing the device into the SPRING-LOADED end of the holder until it lays flat against the inside of the holder. DO NOT insert device by pushing against the knob side of the holder.



Package Contents:

(1) RVKNAMPS - RoadVise® Ultra Phone or Tablet Holder

(1) GN031-B - Clamp Post Mount - 17mm Ball Compatible

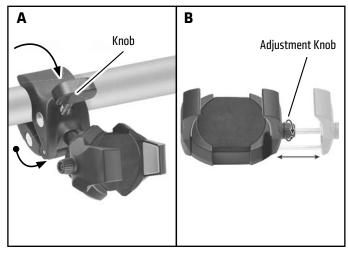
(1) SP-SB-AMPS-KIT - 17mm Female to 4-Hole AMPS Adapter with Tightening Ring

**IMPORTANT:** Do not overtighten knob. Overtightening knob may damage threads on holder and also make it difficult to adjust holder.


**Compatability:** Arkon's RVKNAMPS RoadVise® Ultra holder fits devices measuring 2.52 to 5.71 inches (64 to 145mm) wide. It features a cavity specially designed for use with the Apple MagSafe® Charger and other Qi wireless chargers. Use the adjustment knob on the end of the holder to set the width for your device.

Tools needed: Phillips screwdriver

(A) Unscrew mount's knob to loosen grip. Place the mount around pole as desired, then retighten knob to secure. (B) Loosen knob on holder to extend and set width of device.



4 OPTIONAL: The RoadVise Ultra Holder features a cavity specially designed for use with the Apple MagSafe Charger and other Qi wireless chargers.



 $\bigwedge$ 

## Safety Precautions

Arkon is not responsible for any damages caused to your vehicle, your device, or yourself due to the installation or use of this holder.

## **ARKON MOUNTS**

Consumer Hotline: **USA** (800) 841-0884 **INT'L** (626) 254-9005 Monday - Friday 9am - 5pm, PST www.arkon.com Arcadia, CA 91006 USA Designed in USA | Made in USA © Copyright 2022 Arkon Resources, Inc.