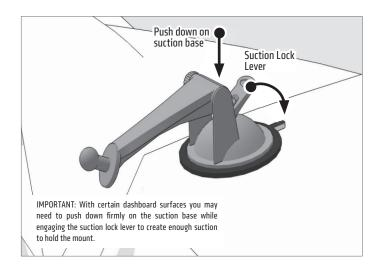
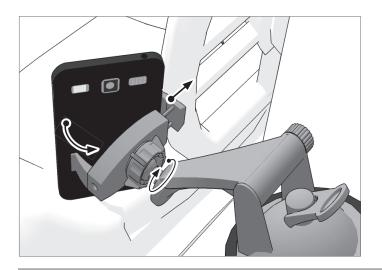
## MG279 | Mobile Grip 2 Windshield or Dashboard Sticky Suction Mount



## **1** Attach pedestal to dash or windshield, engage suction lock.



**3** Insert device and tighten ring to set position.



Safety Precautions

## Do not install Arkon products over an air bag cover or within the air bag deployment zone. Arkon Resources, Inc. assumes no responsibility of liability for injury or death as a result of car crashes and / or air bag deployment.

Arkon is not responsible for any damages caused to your vehicle, your device, or yourself due to the installation or use of this mount.

## Package Contents:

MG002 – Mobile Grip 2 Universal Smartphone Holder
GN079 – Multi-Surface Sticky Suction Mounting Pedestal
AP013 – 80mm Adhesive Disk

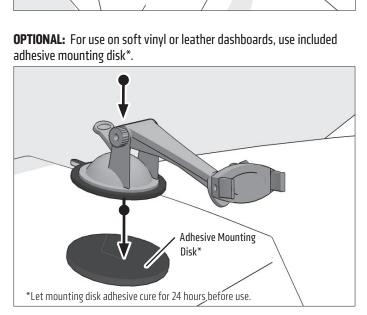
(1) SP-SB-RING - Swivel Adjustment Ring

**DASHBOARD MOUNTING WARNING:** THE STICKY SUCTION PEDESTAL SHOULD NOT BE USED ON SOME TYPES OF DASHBOARDS. IT MAY LEAVE A PERMANENT INDENTATION ON DASHBOARD SURFACES MADE OF SOFT VINYL, LEATHER, OR SIMILAR MATERIALS. TO PREVENT PERMANENT INDENTATION MARKS, USE THE INCLUDED ADHESIVE MOUNTING DISK WHEN MOUNTING ON SOFT DASHBOARD SURFACES.

The Mobile Grip 2 Universal Holder accomodates all phones with cases and other devices up to 3.6" wide.

2 Universal Holder onto the pedestal.

**2** Place adjustment ring over the pedestal ball and snap Mobile Grip



ARKON MOUNTS

Consumer Hotline: USA (800) 841-0884 INT'L (626) 254-9005 Monday - Friday 9am - 5pm, PST www.arkon.com Arcadia, CA 91006 USA Designed in USA | Made in China © Copyright 2019 Arkon Resources, Inc.