

### **Package Contents:**

- (1) TABOO1-AMPS Slim-Grip® Universal Holder with 4-Hole AMPS Mounting Pattern
- (1) HD006-AMPS 9" Heavy-Duty Multi-Angle Drill Base Pedestal
- (1) SPPPTAB1FT Mobile Printer-Compatible Support Legs


Select a combination of 4 support legs in conjunction for use with the spring-loaded holder to achieve the perfect fit for your mobile printer.

IMPORTANT: This is a spring-loaded holder. After selecting and installing the support legs that will fit your mobile printer, push down on the lower legs to engage the spring-loaded holder and mount your device.

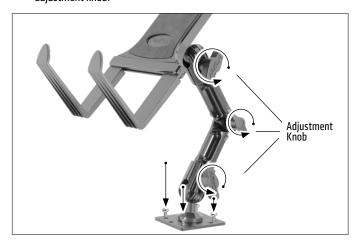
Attach long or short support legs to the holder based on the size of your device.



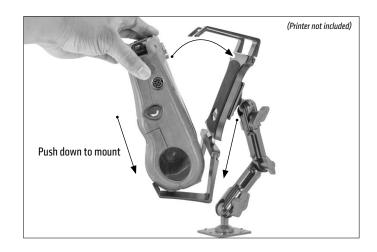
2 Holder connects directly to multi-angle pedestal (screws included).



3 Use appropriate screws to secure mount to mounting surface. Use anchors if necessary. Adjust mount to desired position via the adjustment knob.



4 Mount printer by pushing down on bottom spring-loaded legs; adjust holder and support legs as needed.



# $\bigwedge$

#### Safety Precautions

Arkon is not responsible for any damages caused to your vehicle, your device, or yourself due to the installation or use of this mount. Do not install Arkon products over an air bag cover or within the air bag deployment zone. Arkon Resources, Inc. assumes no responsibility of liability for injury or death as a result of car crashes and/or air bag deployment.

# **ARKON'MOUNTS**

## Consumer Hotline:

USA (800) 841-0884 INT'L (626) 254-9005 Monday - Friday 9 am - 5 pm, PST www.arkon.com Arcadia, CA 91006 USA Designed in USA | Made in Taiwan and USA © Copyright 2019 Arkon Resources, Inc.