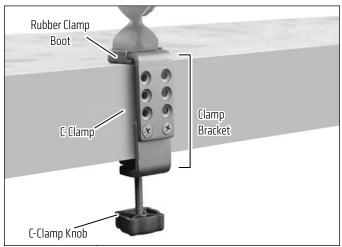


Package Contents:

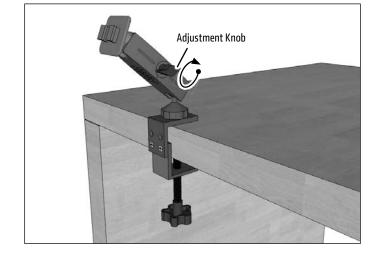
RM0862T – Heavy-Duty C-Clamp Mounting Pedestal **OPTIONAL** - (1) Rubber Clamp Boot

NOTE: Clamp opening: 0" - 3" (0mm - 76mm)

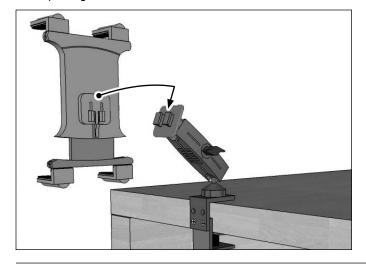
Attach mount to surface by tightening C-Clamp knob; adjust the clamp bracket if necessary with a Phillips screwdriver. Slide optional rubber clamp boot onto the top of the mount's clamp to prevent scratching clamp surface if desired.



2 Loosen adjustment knob to adjust position. Retighten to set to desired angle.



3 Attach any Arkon Dual-T compatible holder (sold separately) by sliding the Dual T-Tabs into the Dual T-Slots.



<u>\</u>

Safety Precautions

Arkon is not responsible for any damages caused to your device or yourself due to the installation or use of this pedestal mount.

ARKON'MOUNTS

Consumer Hotline: **USA** (800) 841-0884 **INT'L** (626) 254-9005 Monday - Friday 9 am - 5 pm, PST www.arkon.com
Arcadia, CA 91006 USA
Designed in USA | Made in Taiwan
© Copyright 2021 Arkon Resources, Inc.