

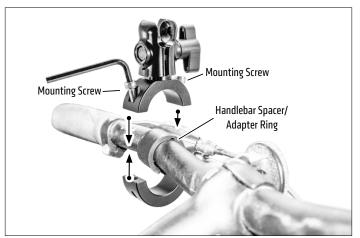
Package Contents:

- (1) MC4B01B Motorcycle Handlebar Mount
- (1) RV001WR-B RoadVise® Universal Smartphone Holder
- (1) SP20MM17 20mm Ball to 17mm ball Adapter

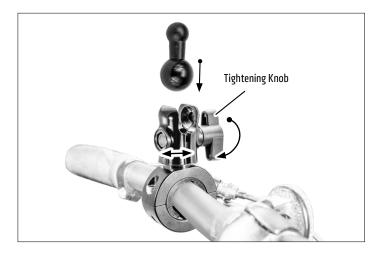
This Motorcycle Mount fits cylindrical handlebars up to 30mm diameter and comes with 3 handlebar spacer/adapter rings of different widths. Select the appropriate size for optimum mounting to your handlebar.

IMPORTANT: Do not overtighten ring. Overtightening ring may damage threads on holder and also make it difficult to adjust holder.

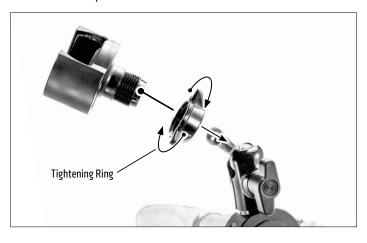
1 Place handlebar spacer/adapter ring around handlebar. Attach mount to handlebar around spacer. Use the included hex key to securely tighten both mounting screws.



2 Unscrew tightening knob to attach adapter. Adjust angle, then retighten knob to secure.



Unscrew tightening ring from RoadVise holder. Place adjustment ring over 17mm ball end of mount then snap the RoadVise Universal Smartphone holder onto 17mm ball and tighten ring. Set to desired position.



Using two hands, insert phone into the holder by pushing the device into one of the spring-loaded legs. Expand the other leg and fully insert device until it lays flat against the blue rubber pad. Rotate or adjust angle as needed.



Safety Precautions

Arkon is not responsible for any damages caused to your vehicle, your device, or yourself due to the installation or use of this mount.

ARKON'HOUNTS

Consumer Hotline: **USA** (800) 841-0884 **INT'L** (626) 254-9005 Monday - Friday 9am-5pm, PST www.arkon.com
Arcadia, CA 91006 USA
Designed in USA | Made in USA
© Copyright 2019 Arkon Resources, Inc.