

Package Contents:

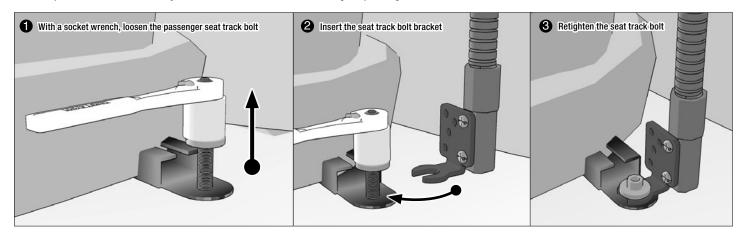
- (1) TABOO3 Universal Push Button Release Tablet Holder
- (1) GNO88-SBH 18" Flexible Gooseneck Seat Rail / Floor Mount with Dual T SBH Head on 22mm Ball Head



Do not mount in or near an air bag deployment zone or where it will obstruct view of the road.

Passenger Seat Bolt Mounting

For a simple mount that can be easily moved to another vehicle, install using the passenger seat track bolt.



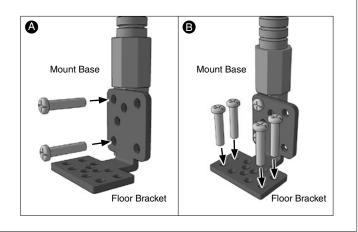
Alternative Floor or Console Mounting

For a more permanent mount, connect the floor/console mount bracket to the floor or console. This will require drilling into your vehicle's interior surface.

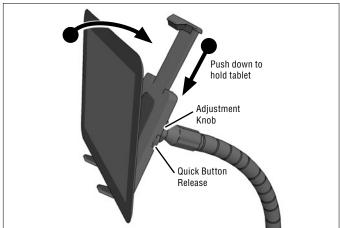


Drilling into the dash, floor, or console will permanently damage the vehicle. Use caution and consult a mobile install professional to avoid drilling into the gas tank, electrical system or other highly sensitive vehicle components.

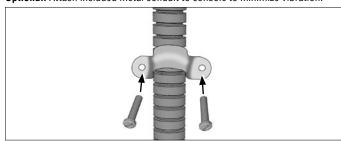
- Screw the mount bracket to the mount. Depending on your vehicle, you Fig. A may need to change the orientation of the bracket.
- Fig. B Attach the floor / console bracket with screws.



Attach the tablet holder and insert tablet; remove tablet by pressing quick-release button.



Optional: Attach included metal conduit to console to minimize vibration.





www.arkon.com Arcadia, CA 91006 USA Designed in the USA | Made in Taiwan © Copyright 2016 Arkon Resources, Inc.

Consumer Hotline: USA (800) 841-0884 INT'L (626) 254-9005



Safety Precautions
Do not install Arkon products over or near an air bag cover or an air bag deployment zone. Arkon Resources, Inc. is not responsible and assumes no liability for injury or death as a result of a car crash and/or air bag deployment.