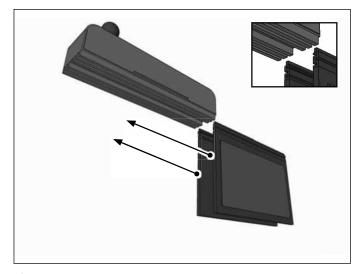
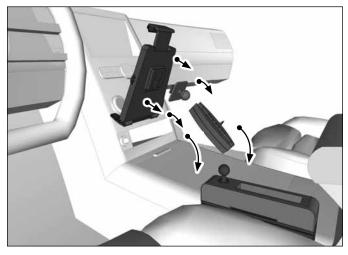
TABPBSEATMT |Car Seat Wedge Tablet Mount



Adjust the lower plates of the pedestal to fit the space between car seat and console by sliding the plate into the desired slot.



Attach adapter to the pedestal's rubber ball, then attach tablet holder to the adapter by sliding the adapter's Dual T-Tabs into the holder's Dual T-Slots.



Safety Precautions

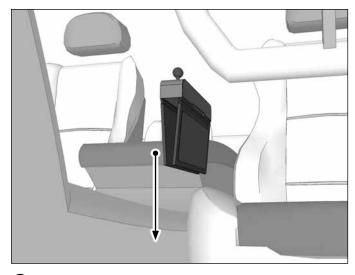
Arkon is not responsible for any damages caused to your vehicle, your device, or yourself due to the installation or use of this pedestal mount. Do not install Arkon products over an air bag cover or within the air bag deployment zone.

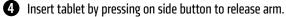
Arkon Resources, Inc. assumes no responsibility of liability for injury or death as a result of car crashes and / or air bag deployment.

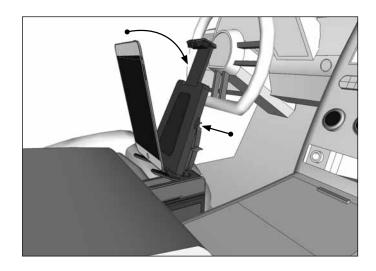
Package Contents:

- (1) SPSEATMT Car Seat Wedge Mount Pedestal
- (1) TAB003 Push-Button Universal Tablet Holder
- (1) SP-RM200 Robust Series Mount Shaft
- (1) APRM2T 25mm Ball to Dual T-Tab Adapter

Insert the pedestal into the space between the car seat and console.









C. The Mobile Mounting Specialists™

Consumer Hotline: USA (800) 841-0884 INT'L (626) 254-9005 Monday - Friday 9 am - 5 pm, PST www.arkon.com Arcadia, CA 91006 USA Designed in USA | Made in Taiwan © Copyright 2017 Arkon Resources, Inc.